

JAN/FEB/MAR

APR/MAY/JUNE

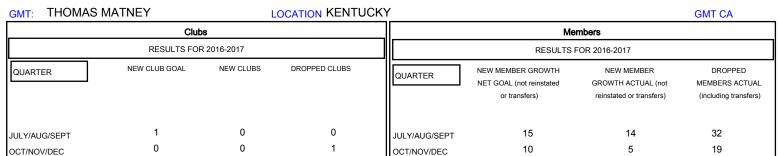
MONTHLY MEMBERSHIP PROGRESS REPORT

District 43 T

Results as of: 5/31/2017

15

13



JAN/FEB/MAR

APR/MAY/JUNE

30

-3

12

19

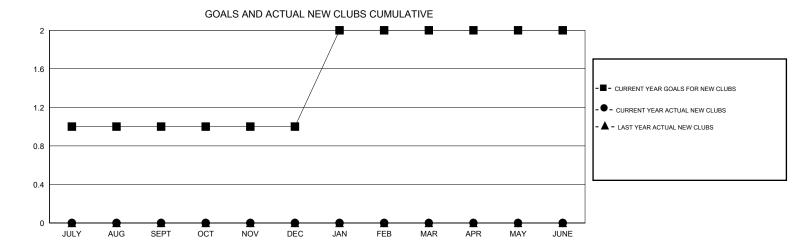
0

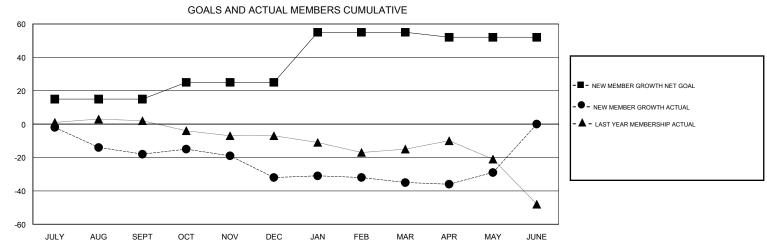
0

0

0

0





| DROPPED CLUBS: 1 DROPPED MEMBERS | | 15 CLUBS OF 30 ADDED 1 OR MORE NEW MEMBERS | GENDER DISTRIE MALE FEMALE | BUTION 499 (76.07%) 157 (23.93%) | |
|-----------------------------------|----------|--|------------------------------|--|-----|
| DECEASED | 15 | CLICK HERE FOR CUMULATIVE | TOTAL FAMILY UNIT MEMBERS | | 145 |
| CLUB CANCELLED OTHER | 14 50 | MEMBERSHIP DATA | FAMILY MEMBERS PAYING HALF | | 74 |
| TOTAL | 79 | | 5525 | | |